Fill out the online application in a few easy steps

Center for Economic Research and Graduate Education – Economics Institute Founded in 1991 in Prague



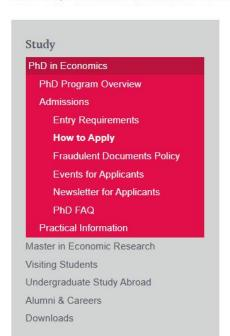
HOW TO START YOUR APPLICATION





About Study Research People Outreach Resources News & Events Q 🗪 CZ

Home > Study > PhD in Economics > Admissions > How to Apply



APPLY NOW TO PhD in Economics

How to Apply



- All application materials, including letters of recommendation, must be submitted through our online application form or delivered in paper form, by the deadline of March 31 (23:59 CET) for the second round of admissions.
- The following materials are required for an application to be processed. All materials must be submitted in English or accompanied by an English translation.
- Please note that at this stage, you <u>do not need to choose your</u> <u>supervisor or submit a research proposal</u>. It is therefore not necessary to contact our faculty members prior to applying.

1) Online Application Form

2) Curriculum vitae

Up-to-date information relevant to the application and program, approx. 1-2 pages

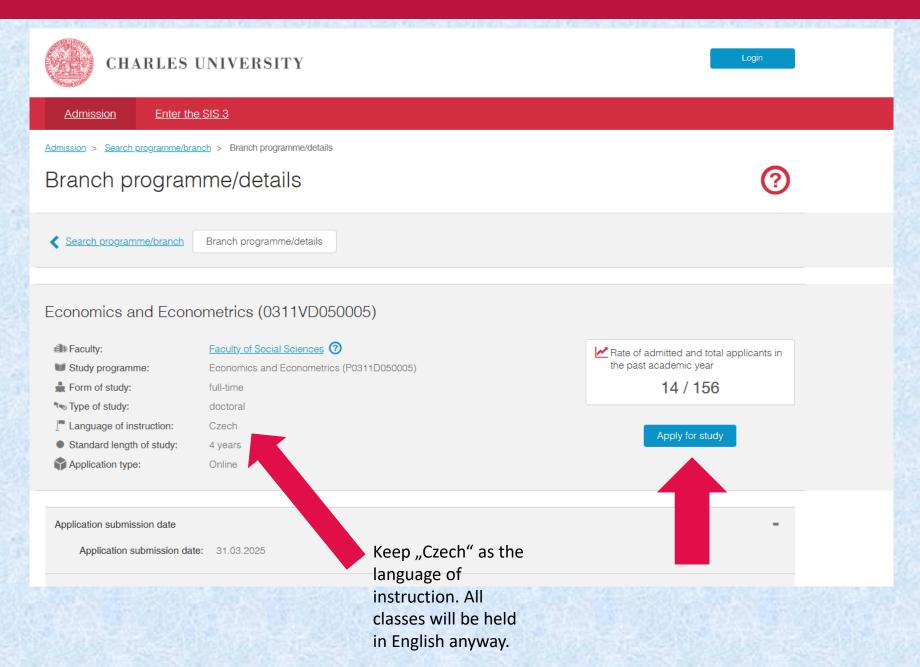
3) Statement of motivation

A statement in English describing your academic and research background, your interests and career goals, and how the program at CERGE-EI will help you meet your objectives. The length of the statement **cannot exceed 4,000 characters**. Please see the **Statement of Motivation Guidelines**



HOW TO START YOUR APPLICATION

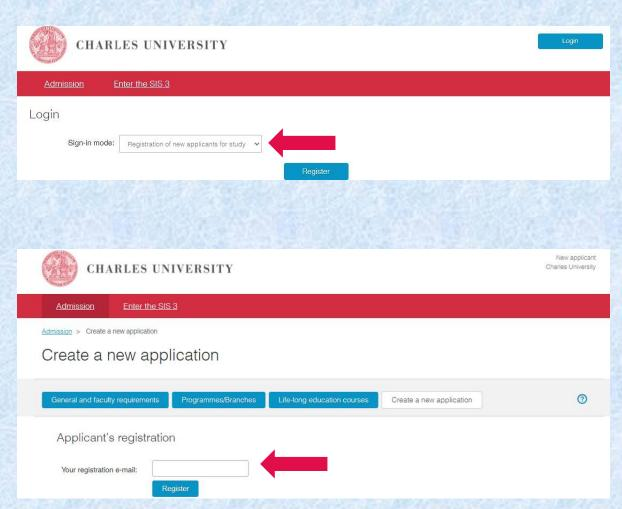






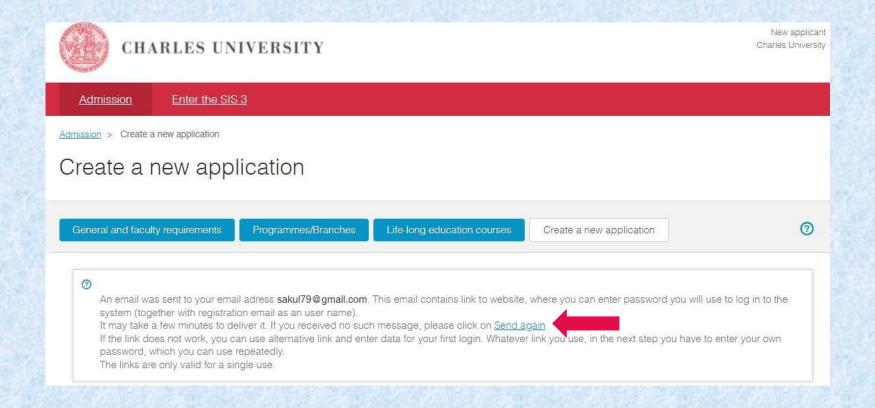
STEP ONE: REGISTRATION

- First, register and create a profile in the application portal.
- You need a valid email address where the system will send a verification code.
- Click on the "Create a new application" button.
- 2. Select "Registration of new applicants for study" in the field "Sign-in Mode" and hit the "Register,, button.
- 3. Enter your email address and hit the "Register,, button.



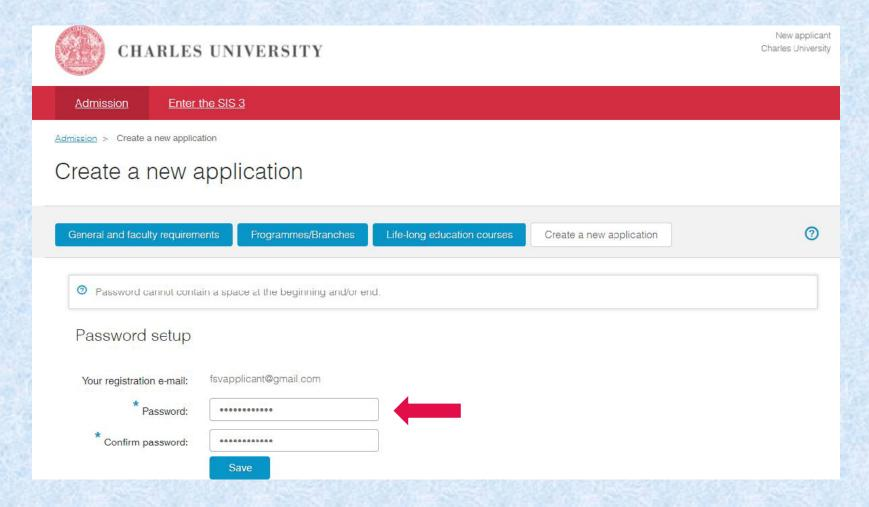


- An email will be sent to the registered email address with a verification link.
- If you do not receive the verification email, you can generate it yourself by clicking on the "Send again" highlighted text.





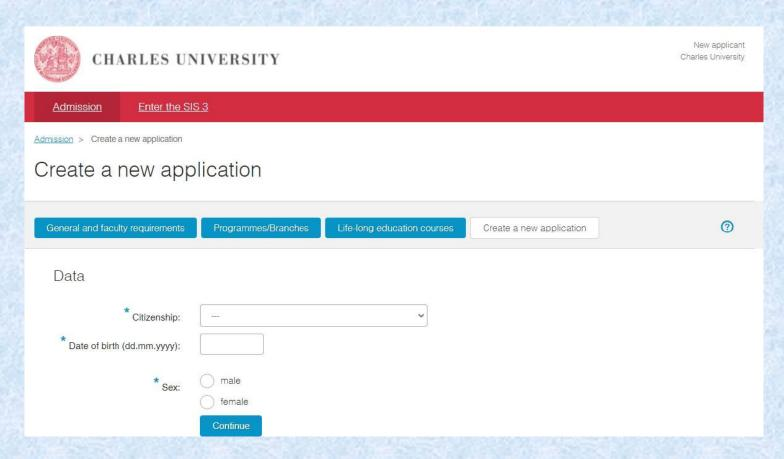
- The verification link in the email will direct you to a new page, where you will be asked to create a
 password for the Charles University online applications.
- Set up your password and click the "Save" button.



FILL IN THE BASIC PERSONAL DATA



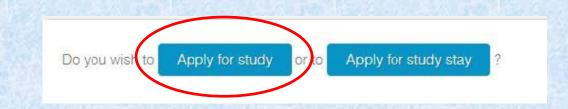
- Fill in the basic personal data that will allow the system to uniquely identify you when you log in again in the future, and click the "Continue" button.
- If you had ever studied at a Czech university before or stayed in Czechia for an extended period and have been assigned a Czech personal identification number, so-called rodné číslo (RČ), you will need to select the appropriate box.



CREATE A NEW APPLICATION!



- First, choose to "Apply for study".
 This option refers to a degree program, while "Study stay" refers to a short-term Exchange program.
- Now you can create a new application. Select the Faculty (Faculty of Social Sciences)
 Language of instruction (Czech), form and type of study (Master or PhD), and the specific study program. By hitting the "Create" button, you will create an application.
- Once you are registered, you can access your account via "Login by registration email." If you have already studied at FSV UK, you can "Login with CAS login/ username" using your login/ID number and password from your previous studies.

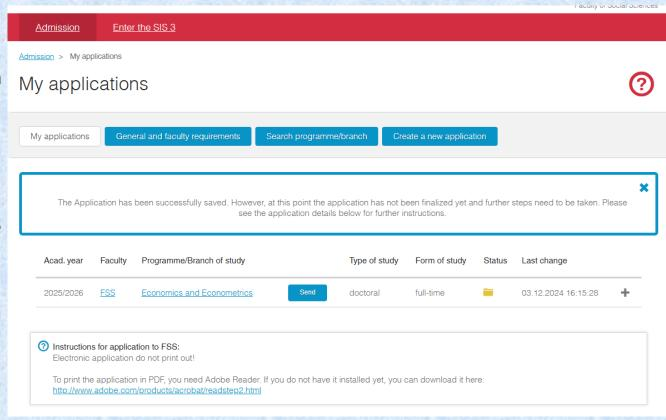


Admission Enter the SIS 3		
Admission > Create a new application		
Create a new application ?		
General and faculty requirements Seal	h programme/branch Create a new application	
General and faculty requirements Sea	Create a new application	
Thoose the faculty, language of instruction, type, form, and branch of study, to apply for. Consult the menu above for detailed information on programmes.		
Fac	y: Faculty of Social Sciences Change	
Language of instruct	n: Czech	
Form and type of st	y: full-time, doctoral	
Study programme/brai	h: Ekonomie a ekonometrie DP EE (P0311D050005)	
	Create	
back to too printer format	SIS π, module Admission [prijimacky] version 524 - Tuesday 3rd December 2024, 10th learning week (even)	



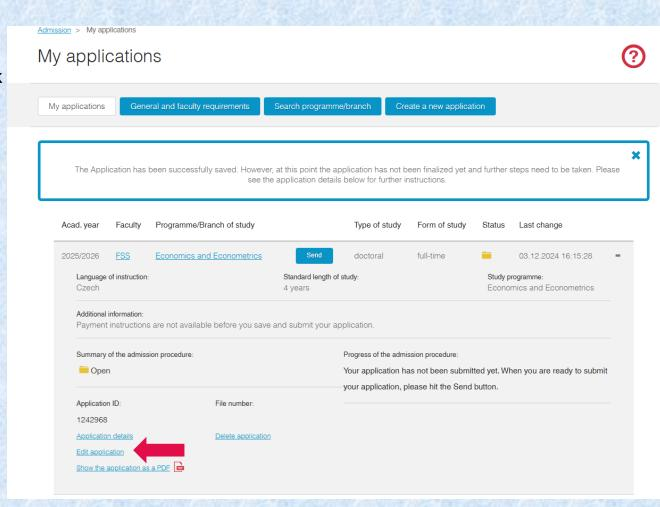
STEP TWO: FILLING THE APPLICATION FORM

- Make sure you read through the additional instructions carefully, as they may contain important information on how to fill in the application form appropriately.
- Fill in and save your application - you can save your application at any time and come back repeatedly to continue working on it.
- Make sure to fill your address fully and properly. This is the address we will use to send you your visa documents, should you be accepted



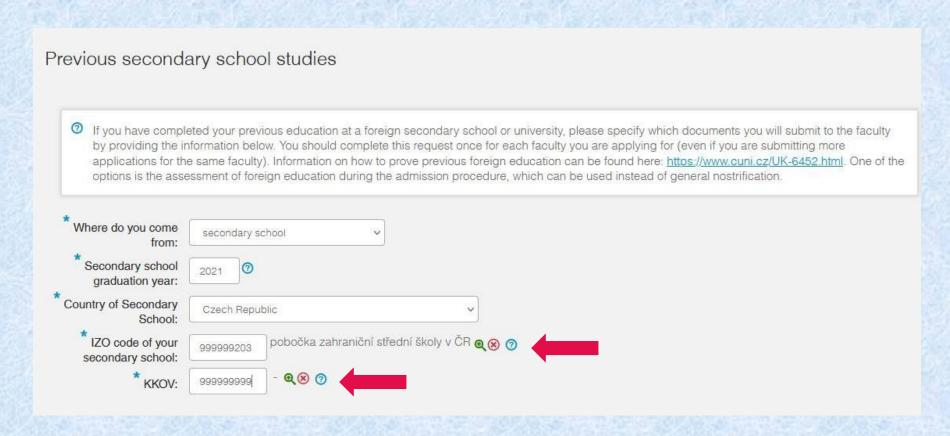


- All fields marked with a blue asterisk must be filled in, and all attachments marked with a blue asterisk must be uploaded.
- Please note attachment names can be indicative only.
- You can upload multiple attachments under one field by hitting the "+" button.
- You can always review the application details when you log into the application system. And you can also edit the open application.

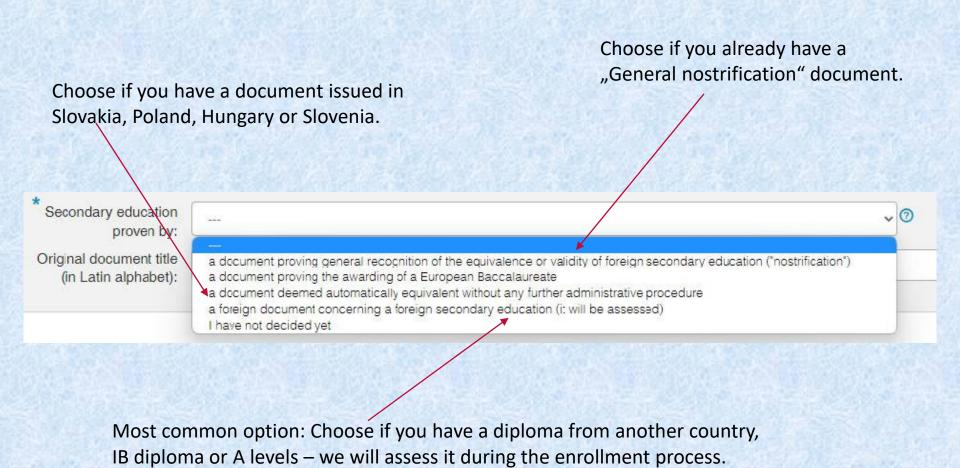




- Are you a student of an international secondary school located in Czechia? It is possible that you won't
 find your school in the IZO code list. In that case:
- 1. Select the IZO code "999999203 pobočka zahraniční střední školy v ČR" from the list.
- Fill in 999999999 as a KKOV.

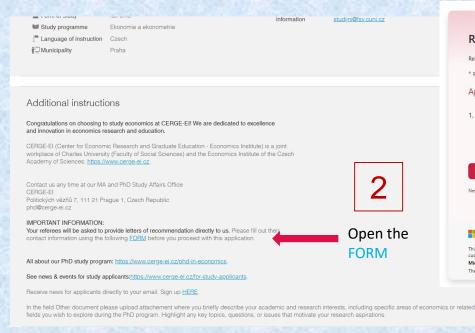






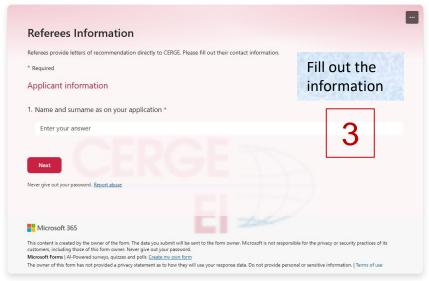
LETTERS OF RECOMMENDATION

- Please ignore "Letter of Recommendation" item in the "Attachements" section and fill out your referees contact information using an online FORM instead.
- You can access the FORM via link in "Additional instructions" section.
- We will request the letters of recommendation from the referees ourselves.
 Please, take note we disregard second and further resubmissions of the form.







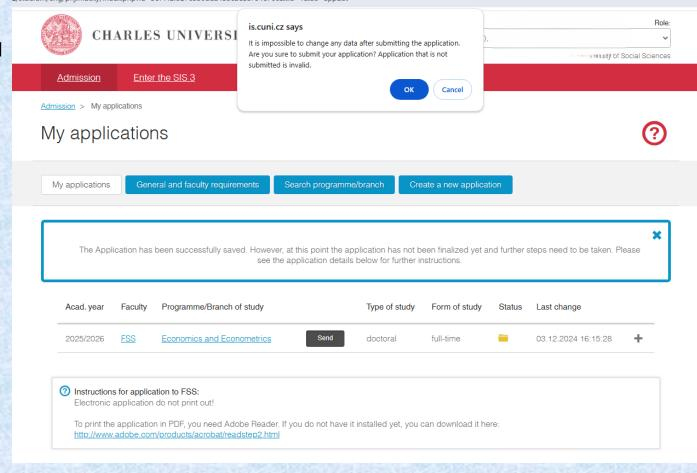




STEP THREE: SUBMISSION OF THE APPLICATION

- Once you are ready to submit the application, hit the blue "Send" button. The system will ask you for your confirmation. Be careful; once you confirm the sending of your confirmation, you will no longer be able to make any changes.
- Once the submission is successful, the status will change to "Sent" and you will receive information regarding the payment of the application fee.

 Be aware the payment of the application fee is the final mandatory step. Without the fully paid admission fee, we will not evaluate your application.



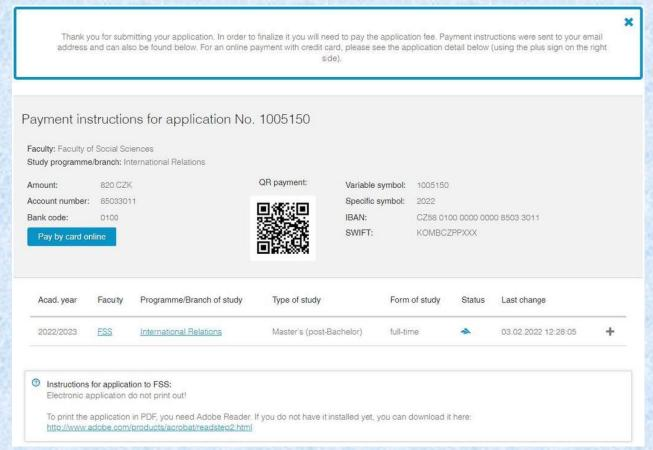


STEP FOUR: PAYMENT OF THE APPLICATION FEE

- There are two options to pay the application fee: First online by a credit/debit card or second by bank transfer.
- For the online payment, hit the blue button "Pay by card online." The payment can also be accessed later through the details of your application.



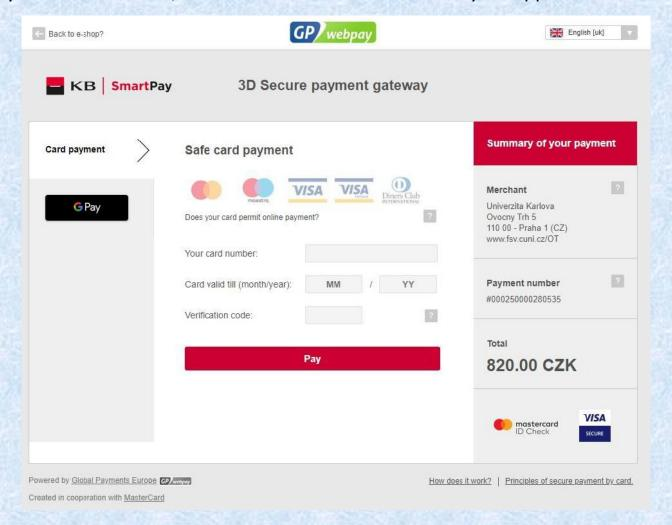
This screenshot is illustrative only. Please, don't get confussed by the different programme.



PAYMENT OF THE APPLICATION FEE IS MANDATORY



- The link will take you directly to a secure online payment portal where you can pay the application fee.
- Once the payment is successful, it will be marked in the details of your application.



PAYMENT OF THE APPLICATION FEE IS MANDATORY



- For the payment via bank transfer, you should use the instruction listed in the details of your application.
- The specific symbol is the year of the admission process (i.e., 2022 for admissions into the academic year 2022/2023).
- The variable symbol is the number of your application.
- The payment via bank transfer from abroad can take significant time (up to ten days) to reach our bank account and to be paired with your application in our system. Please, follow the instruction thoroughly to enable quick pairing.

Additional information:

Please use the following information when making payment:

Amount: 820 CZK

Account number: 85033011

Bank code: 0100 Specific symbol: 2022

Variable symbol: 1005150

IBAN: CZ58 0100 0000 0000 8503 3011

When making payment from abroad please ensure to include your application number in payment description.

Bank address: Komerční banka a.s., Spálená 51, Praha 1,

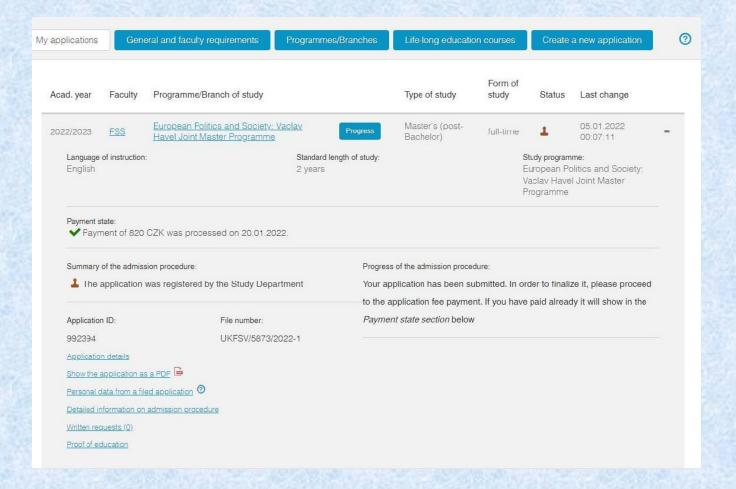
PAYMENT OF THE APPLICATION FEE IS MANDATORY



The last step is carried out by our Admissions Team. We formally register your application. You will be able to see this in your application details as "Registered by the International Admissions Office." All applications with this status will be considered. Moreover, you will be notified by email anytime the status of your application changes.



This screenshot is illustrative only. Please, don't get confussed by the different programme.





We wish you good luck with your application!

If you need assistance, you can reach us at: phd@cerge-ei.cz